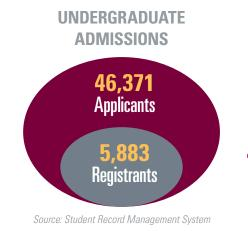
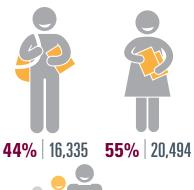
Quick Facts 2021-22

STUDENTS:





1% 541

MALE:

14,024 Undergraduate | **2,311** Graduate

FEMALE:

17,604 Undergraduate | **2,890** Graduate

OTHER:

491 Undergraduate | **50** Graduate

37.370

DOMESTIC: 83% 30,943 **INTERNATIONAL: 17**% 6.427



UNDERGRADUATE: 86% | 32,119

> **GRADUATE:** 14% 5,251

○ Full-Time: **96%** | **30,679**

○ Part-Time: **4%** | **1,440**

○ Full-Time: **82%** | **4,330**

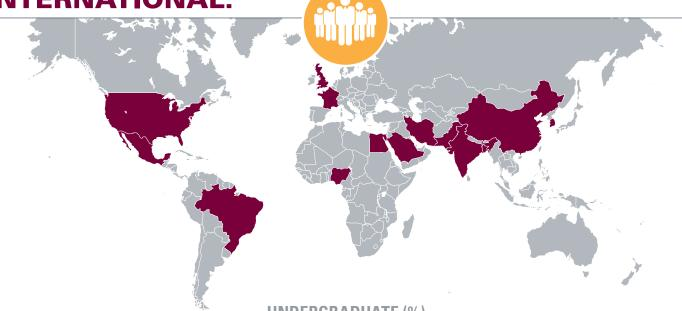
○ Part-Time: **18%** | **921**

O Domestic: **84%** | **27,126**

International: 16% | 4,993

O Domestic: **73%** | **3,817**

International: 27% | 1,434



UNDERGRADUATE (%)

China 69.6 India 6.7 South Korea 2.4 Saudi Arabia 2.2 Nigeria 2.0 Bangladesh 1.3 Pakistan 1.1 Hong Kong 1.0 Viet Nam 1.0 Kuwait 0.8 **GRADUATE (%)**

China 33.9 India 21.3 Iran 13.7 Egypt 4.1 USA 3.0 Bangladesh 2.2 Brazil 1.7 Mexico 1.6 Nigeria 1.6 Pakistan 1.6

UNDERGRADUATE TOTAL HEADCOUNT ENROLMENT BY FACULTY (FALL 2021)

Business | 3,882 **Engineering** | **7,118** Health Sciences | 5.362

Humanities | 2,186 **Science** | **8.624** Social Sciences | 4.531 Arts & Science | 288 Divinity College | 128

November 1, 2021 Student Headcount.

DEGREES AWARDED CY 2021

	MALE	FEMALE	OTHER		MALE	FEMALE	OTHER
Bachelor	2,498	3,384	106	Doctoral	141	106	1
First Professional	117	125	0	Graduate Cert/Dip	10	25	0
Masters	642	915	12	Total	3,408	4,555	119

FACULTY and STAFF:

TOTAL FULL-TIME FACULTY BY RANK

Recognized as one of Hamilton-Niagara's Top Employers

Lecturer



Assistant Professor



Associate Professor



Full Professor

41.3%

TOTAL FULL-TIME FACULTY BY FACULTY













Engineering 8% **18%**

Health Sciences 26%

Humanities 12%

Social Sciences 14%

Science **22%**

Total Full-Time Faculty: **997** | **61%** Male **39%** Female

Total Staff: 13,783

October 1, 2021 Full-Time Faculty. July 21, 2021 Staff Headcount.

RANKINGS:

2021 No. 80

in the world for the **Times Higher Education World University** Ranking

2021 **No.2**

in Ontario across ARWU, THE, and QS World **University Rankings**

ARWU World Ranking | **92** THE World Ranking | 80 QS World Ranking | 140 (Released CY 2021)

Faculty Research Intensity

No. 2 in Canada \$369,400 per Faculty member

Graduate Student Research Intensity

No. 1 in Canada **\$68,900** per Grad student

Total Sponsored Research Income

(Research Infosource 2021)

Alumni

Vanier Scholars

Total Vanier since 2015

Banting Fellow

Nobel Prize Winners

94%

of Undergraduates continued to 2nd year

of Undergraduates graduated within **7 years (2014 cohort)**

Canada Research Chairs (allocated)

3M National Teaching Fellowship

Endowed Chairs

CIHR Chairs

Canada 150 **Research Chair**

NSERC Industrial Research Chairs

Ontario Research Chairs

World's Most Highly **Cited Researchers** (Clarivate Analytics 2021)