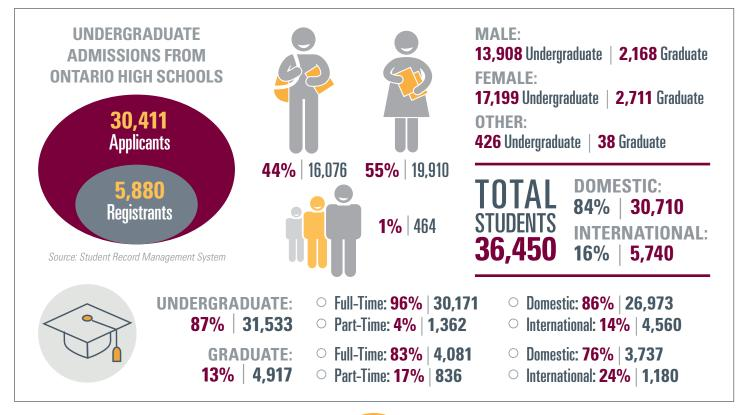
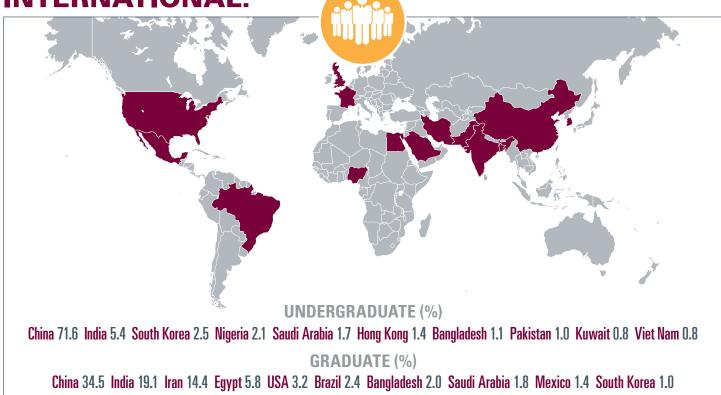
# **Quick Facts Fall 2020** STUDENTS:



# **INTERNATIONAL:**



## UNDERGRADUATE TOTAL HEADCOUNT ENROLMENT BY FACULTY (FALL 2020)

Business	3,74	1
Engineerin	g   6,	935
<b>Health Sciences</b>		5,090

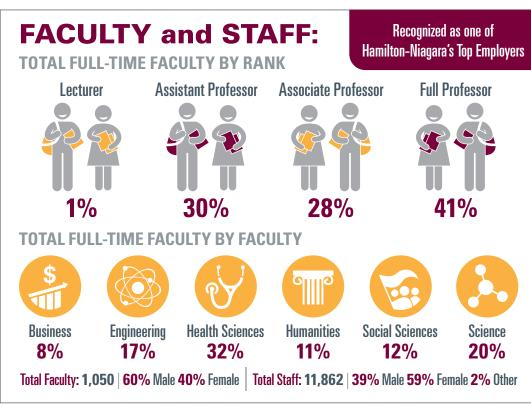
Humanities	2,256
Science	8,444
Social Scier	nces   4,626

Arts & Science | **283** Divinity College | **158** 

November 1, 2020 Student Headcount.

#### **DEGREES AWARDED CY 2020**

	MALE	FEMALE	OTHER		MALE	FEMALE	OTHER
Bachelor	2,442	3,271	<b>68</b>	Doctoral	144	102	0
First Professional	115	110	0	Graduate Cert/Dip	12	25	0
Masters	675	883	14	Total	3,388	4,391	<b>82</b>



October 1, 2019 Full-Time Faculty. August 27, 2020 Staff Headcount.

## **RANKINGS**:

2020 No. 69 in the world for the Times Higher Education World University Ranking No. 2

in Ontario across ARWU, THE, and QS World University Rankings

ARWU World Ranking | THE World Ranking | QS World Ranking | (Released CY 2020) Faculty Research Intensity **No. 1** in Canada \$404,000 per Faculty member Graduate Student Research Intensity **No. 2** in Canada \$75,100 per Grad student

Total Sponsored Research Income \$372 Million (Research Infosource 2020)

### **205,810** Alumni

**10** Vanier Scholars

> **20** Total Vanier since 2015

**Banting Fellow** 

**3** Nobel Prize Winners

**91%** of Undergraduates continued to 2nd year

81% of Undergraduates graduated within 7 years (2011 cohort)

Canada Research Chairs (allocated)

**15** 3M National Teaching Fellowship

> **118** Endowed Chairs

> > 2 CIHR Chairs

Canada 150 Research Chair

6 NSERC Industrial Research Chairs

2 Ontario Research Chairs

World's Most Highly Cited Researchers (Clarivate Analytics 2020)